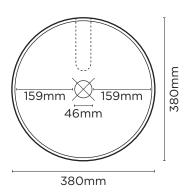




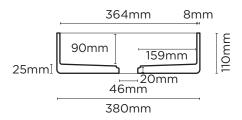
# Venus

Contemporary in feel, this thin walled basin is the perfect feminine touch for a refined bathroom space.

### **PLAN VIEW**



### **SECTION VIEW**



### **SPECIFICATIONS**

**MATERIAL UHP** Concrete **FINISH** Matte / Low Sheen WEIGHT 6.8kg (14.9lbs) **DIMENSIONS** D380mm x H110mm (D15in x H4.3in) **BOWL CAPACITY** 8.0L (2.1gal) **TAP HOLE** N/A N/A

**OVERFLOW AVAILABLE** 

**WASTE RQD** 32mm or 40mm Standard (11/2in)

(not provided by Nood)

WARRANTY 24 months **WASTE HOLE SIZE** 46mm (1.8in) WALL THICKNESS 8mm (0.3in)

**OPTIONS** Surface Mount / Wall Hung /

Stand / Cylinder

WALL HANG RQD Mount before tiling - to timber

frame or masonry wall.

All dimensions are estimate. We suggest waiting until receiving Nood basins before cutting holes in cabinetry items. Colours of concrete may vary slightly.

### WALL HUNG BRACKET



8mm aluminium powdercoated. Bracket, fixings, adhesive provided with each wall hung basin purchased.

### L365mm x W300mm x H90mm (L14.3in x W11.8in x H3.5in)

## **THICKNESS**

Wall Hang Bracket: 8mm (0.3in) L Bracket: 3mm (0.1in)

Wall Hang Bracket: 1.76kg (3.88lbs) L Bracket: <250g (0.5lbs)

### INSTALLATION

Timber Wall: tiny.cc/udkhlz Masonry Wall: tiny.cc/0gkhlz

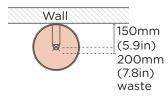
Basin to be mounted after tiling

# **AVAILABLE COLOURS**

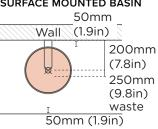


## SUGGESTED TAP / FAUCET **POSITION & LENGTH**

### WALL HUNG BASIN



### SURFACE MOUNTED BASIN



### **INSTALL HEIGHT**

